CHANDELIER 3612- H TRIM DIAGRAM



HIS DESIGN IS THE PROPRIETARY TRADE DRESS/TRADEMARK OF SCHONBEK WORLDWIDE LIGHTING INC.




CAUTION... RISK OF ELECTRICAL SHOCK. Make sure the electrical supply to the chandelier is turned off at the main fuse or circuit breaker before installing. All electrical components must be installed by a licensed electrician in accordance with the National Electric Code and the appropriate local electrical codes. BULBS: 40 - B10, Flame shaped chandelabra base bulbs, recommend

60 - Watts Maximum 25 - Watts Maximum

| IMPORTANT | | | |
|---|--------|---|------------------------|
| Please record the following information | | | |
| for future service. | | | |
| | CODE | # | Four-digit number on |
| | | | outside of carton. |
| | PACKER | # | See crystal package la |
| | ORDER | # | See crystal package la |
| | | | |



SCHONBEK[®]

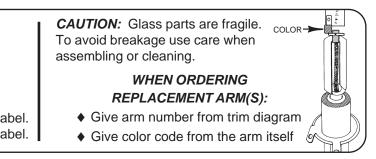


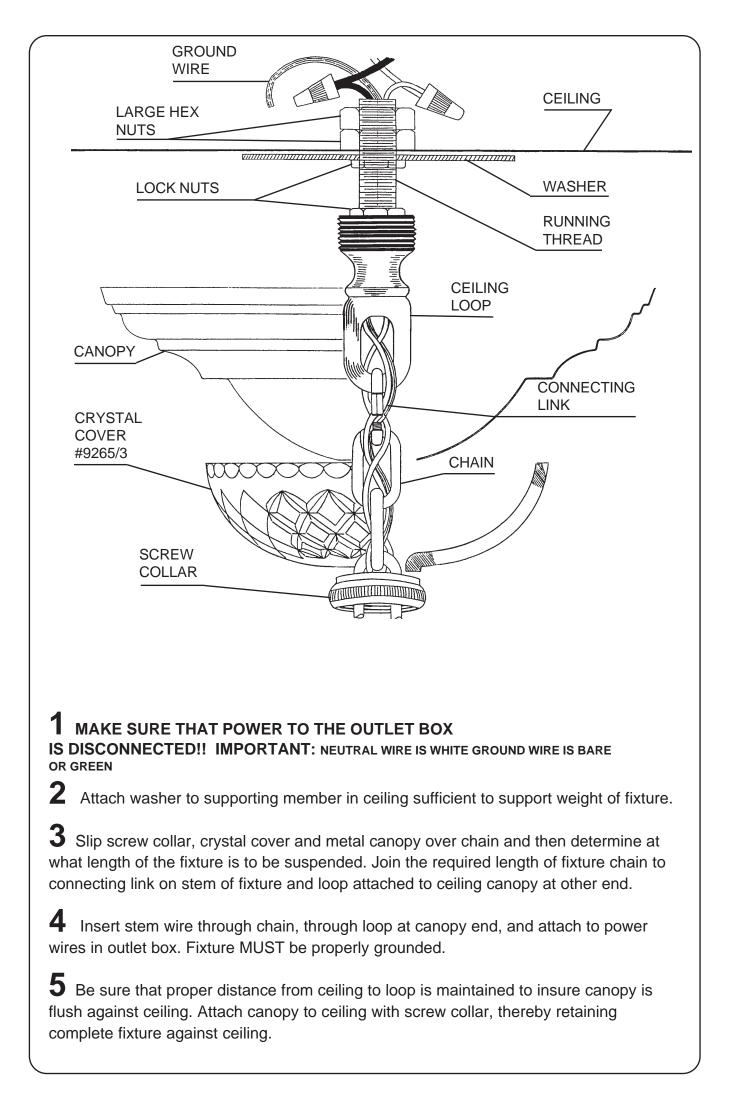
40 + 5 Lights Diameter: 60" Body Length: 76" Hanging Weight: 176lbs.

25 watts for best appearance.

5 - B8 (Supplied), Flame shaped chandelabra base bulbs, recommend 25 watts for best appearance.

ndelier meets UL/CSA requirements. Any tampering will void





Use a damp chamois to clean the glass frame. Use a soft, lint - free cloth to clean the large arm washer.

UNDER NO CIRCUMSTANCES SHOULD METAL POLISHES, CLEANERS, **ABRASIVES OR AEROSOL SPRAYS** BE USED.

Whitle the latest finishing techniques have been used on the metal frame, such finish cannot be unconditionally guaranteed. The main cause of deterioration, apart from certain atmospheric conditions, is improper cleaning.

To clean the crystals, polish with a damp chamois.

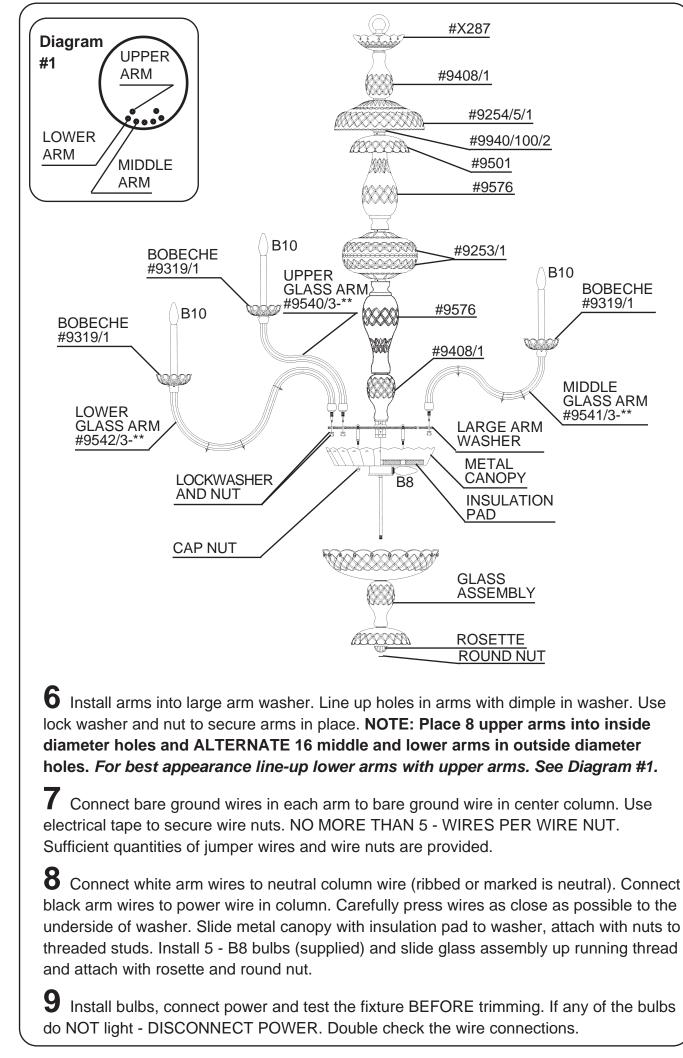
You are cleaning delicate jewelry... Take the greatest care.

Do not clean crystals in a dishwasher. The finish of the metal clips and hangers will be ruined and the crystals may be damaged.

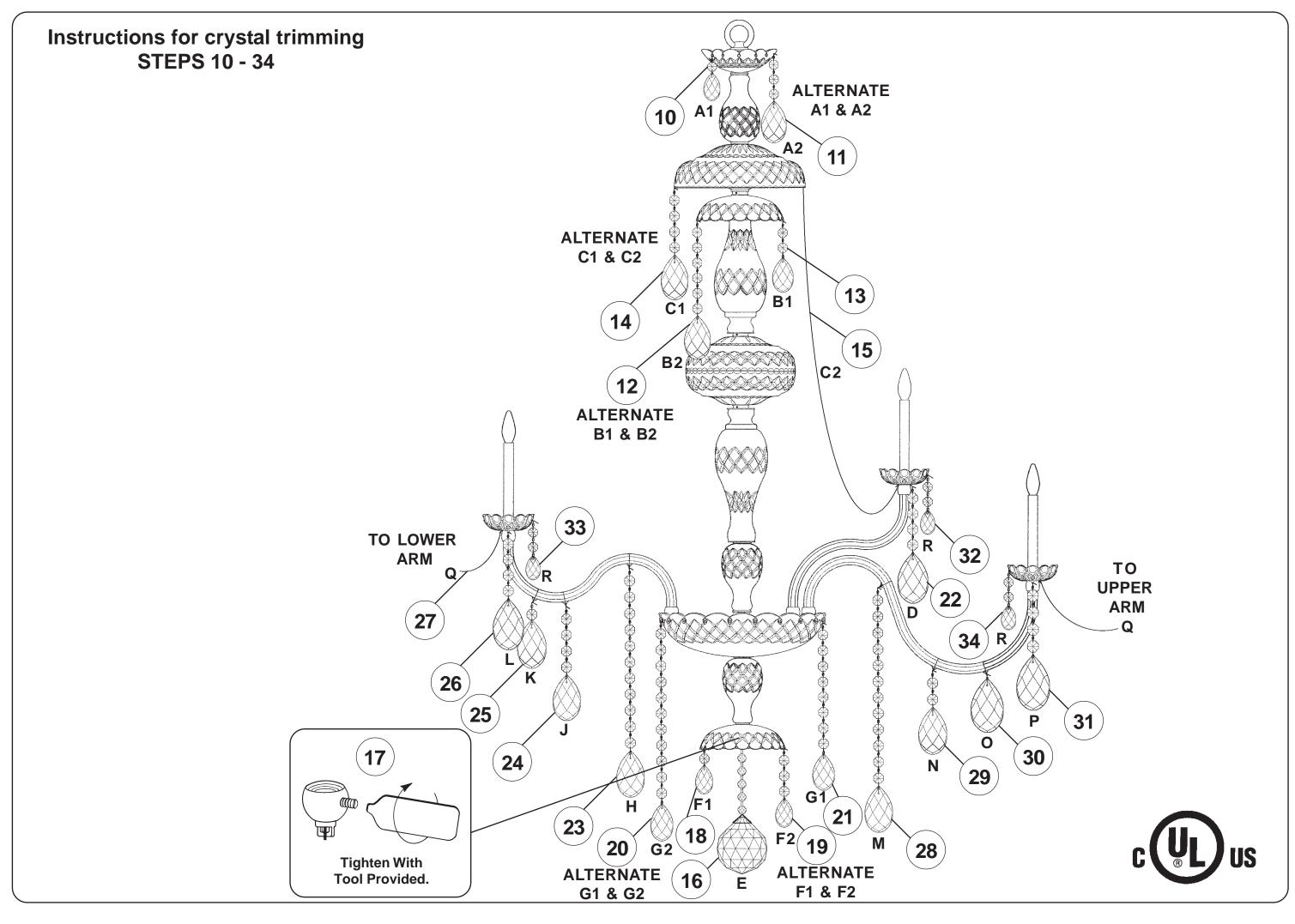
MAINTENANCE:

IMPORTANT:





3612-___H



3612-___H

PAGE 5